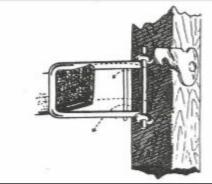



# DUAL TRUCKS Web Lock and Tightener Threading Directions

## **Follow Directions Closely Until Familiar with Threading**



## FIGURE 1

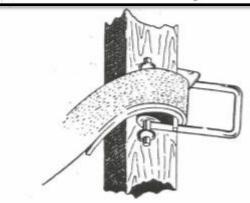
Hold locking device in EXTREME OUTWARD position



### FIGURE 2

Strap is threaded through large opening around hinge post

Pull end through until is in approximate adjustment



### FIGURE 3

Swing locking device to locking position

**NOTE:** End of strap is inside tightened strap if correctly threaded

CAUTION! DO NOT raise load until straps are tightened.

For longer life of trucks – keep nuts and bolts tightened.